Asian Journal of Advanced Research and Reports

9(3): 40-45, 2020; Article no.AJARR.56201 ISSN: 2582-3248

Scientometric Analysis of the Main Eucalyptus Diseases

Wanderson Silva dos Santos¹, Maria Eduarda Sampaio Barboza¹, Paulo Henrique Pereira Costa Muniz¹, Juliana Oliveira Silva de Menezes¹, Gesiane Ribeiro Guimarães² and Daniel Diego Costa Carvalho^{1*}

> ¹Universidade Estadual de Goiás, Ipameri, Goiás, Brazil. ²Instituto Federal Goiano, Urutaí, Goiás, Brazil.

Authors' contributions

This work was carried out in collaboration among all authors. Author WSS designed the study, did the study research and tabulated the data, made the material and methods, result, discussion and conclusion, wrote the first draft of the manuscript, translated the final version of the article into English and made the requested corrections. Author MESB made the introduction and material and methods. Author PHPCM review of the article and review of English. Author JOSM placed the article in the magazine's rules. Author GRG reviewed English. Author DDCC idealized and coordinated the research theme and submitted the article. All authors read and approved the final manuscript.

Article Information

DOI: 10.9734/AJARR/2020/v9i330223 <u>Editor(s):</u> (1) Dr. Chunhua Zhou, Yangzhou University, China. <u>Reviewers:</u> (1) Zahoor Ahmad, Agriculture Training Institute Quetta, Balochistan, Pakistan. (2) Wright Eduardo Roberto, Universidad de Buenos Aires, República Argentina. (3) Clint Magill, USA. Complete Peer review History: <u>http://www.sdiarticle4.com/review-history/56201</u>

> Received 18 February 2020 Accepted 24 April 2020 Published 30 April 2020

Original Research Article

ABSTRACT

Diseases are considered one of the main factors that limit the productivity of the Eucalyptus sp. Thus, the objective was to carry out a scientometric analysis of the articles, focusing on the eleven main pathogens that affect the eucalyptus culture. For the development of this study, specialized searches were carried out on the "Web of Science" database using the scientific names of pathogens and eucalyptus as key words. In the general search, a result of 123 articles published between 2000 and 2020 was obtained, with *Mycosphaerella* spp., *Ceratocystis fimbriata*, *Botryosphaeria ribis* and *Cylindrocladium* spp., The pathogens with the highest number of published works and also citations. Regarding the citations / article, *Botryosphaeria ribis* (average of 68.80 citations / article), *Mycosphaerella* spp. (average of 34.57 citations / article) and



Cylindrocladium spp. (average of 27.12 citations / article). Regarding the journals, a total of 38 journals were responsible for the published works, with nine of them concentrating 60% of the total of published articles.

Keywords: Silviculture; phytopathology; scientometrics; forest pathology.

1. INTRODUCTION

Eucalyptus (Eucalyptus spp.), is a plant of Australian origin, belonging to the Myrtaceae family and has around 600 species [1]. Currently, species belonging to the genus Eucalyptusare the most used in reforestation programs, dominating an area of more than 5.7 million hectares [2]. Eucalyptus planting is a highlight in Brazil, because in addition to generating economic benefits in the production of energy, cellulose, paper, round wood and essential oils, it also provides environmental advantages such as, improving air quality and recovering degraded areas [3]. Several factors limit crop productivity, among which diseases stand out [4]. Among the main incident pathogens can be mentioned, the fungus Ceratocystis fimbriata, which penetrates the plant through an insect vector or through wounds through roots causing significant economic losses [5].

The fungi Cylindrocladium candelabrum and Mycosphaerella spp. that cause staining and paralysis of plant growth, defoliation and consequently reduction of the photosynthetic area [6]. Fungi, Cryphonectria cubensis, on the other hand, are known to reduce productivity and energy quality of damaged wood [7] and the fungus Botryosphaeria ribis forms cancers and pointer drought [8]. In the group of bacteria, Ralstonia spp. Can be mentioned, which causes wilt and necrosis in the central part of the leaf veins [7]. The fungus Pucciniapsidii, popularly known as rust, mainly attacks the sprouts of seedlings and young eucalyptus trees, causing losses of up to 30% in the annual development of the crop, the pathogens Botrytis spp. and Rhizoctonia spp., which occur with a higher incidence of seedlings, causing damage in commercial nurseries causing toppling and the fungus Oidium eucalypti, which is characterized by excessive sprouting and distorted leaves, seedlings die [9]. The database (Institute of Scientific Information -ISI) was developed between 1958 to 1960 with the purpose of providing quality and recent information to researchers [10]. In addition, it is seen as the most important basis for making articles available in all areas of knowledge [11]. Cienciometryis based on quantitative scientific research, being

intended to measure the productivity and production of a certain branch of knowledge, with the main objective of knowing and exposing the development of any area [12]. It emerged in the late 1970s in Hungary as "Scientometrics", but after ten years, there was the greatest interest due to the development of a database known as the Institute for Scientific Information [13]. In this sense, scientometrics covers much more than characteristics of processing and information, but it also certifies the properties, theories and history of information [14]. Thus, the objective was to collect articles on the eleven main pathogens of eucalyptus culture published on the ISI Web of Science platform, as well as their respective journals and metrics, between 2000 and 2020.

2. MATERIALS AND METHODS

For the execution of this study, specialized searches were made in the "Web of Science" database with the following keywords: Ceratocystis fimbriata, Cylindrocladium spp., Mycosphaerella spp., Cryphonectria cubensis, Botryosphaeria ribis, Ralstonia spp., Rhizoctonia spp., Pucciniapsidii, Colletotrichum gloeosporioides, Botrytis spp. and Oidium eucalypti, all of which are added to the host culture name: Eucalyptus spp. For each article, the following were identified: the year of publication, the publication periodical and the number of citations.

Based on the data obtained, column charts were made for comparisons: number of articles published by pathogen, the number of citations for the total number of articles published for each pathogen and the 9 journals with the highest number of published scientific articles.

3. RESULTS AND DISCUSSION

3.1 Results

After the search, 123 articles indexed in the Web of Science database were obtained. After filtering by pathogens, 35 works were carried out on *C. fimbriata*, 23 for *Mycoscphaerella* spp., 17 for *Cylindrocladium* sp., 11 for *C. cubensis*, 10 on *B. ribis*, 9 on *Ralstonia* spp., 6 on *Rhizoctonia* spp.

and *P. psidii*, 3 for *C. gloeosporioides*, 2 for *Botrytis* and 1 for *O. eucalypti*, (Fig. 1).

Regarding the citations obtained by the articles, it is noted that the 4 pathogens with the highest number of citations were *Mycosphaerella* spp., *C. fimbriata, B. ribis* and *Cylindrocladium* spp., as shown (Fig. 2). Therefore, it was already expected that these pathogens would obtain the highest average number of citations / article, due to the fact that they present the largest number of publications, presenting *B. ribis* (average of 68.80 citations / article), *Mycosphaerella* spp. (average of 34.57 citations / article) and *Cylindrocladium* spp. (average of 27.12 citations / article). The other pathogens obtained an average lower than 22.50 citations / article.

A total of 38 journals were responsible for the 123 published works. Among the journals that stood out the most for the largest number of publications are: Fungal Diversity (15 articles), Australasian Plant Pathology (12 articles), Persoonia (10 articles), Studies in Mycology (8 articles), Mycologia and Mycological Research (7 articles) and Tropical Plant Pathology, Forest Pathology and Plant Pathology (5 articles), the other journals had less than 4 publications (Fig. 3).

3.2 Discussion

The fungus *Ceratocistys fimbriata*, which causes Ceratocystis wilting disease, corresponded to 35% of the surveyed articles. There is a greater quantity of articles related to this pathogen, which can be explained by the fact that it is one of the most important diseases of *Eucalyptus* spp. in Brazil, being that it is distributed among different places in the world, it still attacks different cultures and being transmitted by the soil, which further increases its incidence [15].

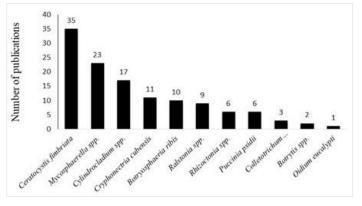


Fig. 1. Number of articles for each of the eleven main pathogens of the Eucalyptus spp. Culture, indexed in the Web of Science database, comprising the interval between 2000 and 2020

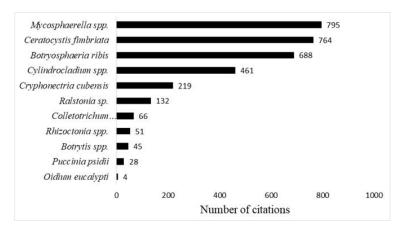


Fig. 2. Number of citations obtained by articles published for each pathogen occurring in the Eucalyptus spp. Culture, according to a survey in the web of science database, covering the interval between 2000 and 2020

Santos et al.; AJARR, 9(3): 40-45, 2020; Article no.AJARR.56201




Fig. 3. List of the journals that most published on diseases of the Eucalyptus spp. Culture, according to a survey in the web of science database, covering the interval between 2000 and 2020

It is a pathogen that colonizes the xylem, the radial parenchyma, eventually darkening the infected tissues and causing the entire plant or individual branches to wilt and die. Therefore, the *Eucalyptus* spp. they can be infected through their roots by inoculation in the soil, through fresh wounds by conidia or ascospores on tools or insects, they can be dispersed in the air or rain. In addition, the dissemination facilitated by man and the dispersion over relatively short distances [16].

After what was exposed, and the damage that this pathogen causes in the production of Eucalyptus spp., does causes an increasing number of studies with the pathogen, both in the number of publications and the number of citations. Thus, in summary, C. fimbriata is the pathogen with the highest number of published articles, however, it was not the pathogen that had the highest number of citations, being in second place with the highest number of citations. In contrast, the pathogens that stood out with the highest average number of citations / article were В. ribis and Mycosphaerella spp.

The pathogen *B. ribis* showed a higher ratio of average number of citations / article, and it was expected, in the end *B. ribis* is the causative agent of the main disease of the *Eucalyptus*spp. culture. This species of fungus is associated with *Eucalyptus* spp. has beencharacterized in different countries, such as Congo, Uganda, Chile, Australia, South Africa, Ethiopia,

Venezuela, Colombia, Uruguay and China [17,18,19]. On the contrary, *O. eucalypti* was the one with the lowest number of publications and citations, therefore the lowest average number of citations / article. A possible explanation is the fact that it is a biotrophic fungus that will rarely cause damage to its hosts [20] and will not attract the attention of scientists, making it impossible for results related to *Eucalyptus* spp. and *O. eucalypti*.

A total of 9 journals concentrate 60% of the total of articles published on the main diseases of *Eucalyptus* spp., Worthy of mention are the journals Fungal Diversity, Australasian Plant Pathology and Persoonia deserve to be highlighted, as they include phytopathology in their scope, in addition to publishing on taxonomy, molecular systematics and evolution of fungi.

4. CONCLUSION

The pathogen with the highest number of articles published in the culture of *Eucalyptus*spp. It is Ceratocystis fimbriata, however the pathogen with the highest average ratio of citations / scientific article is *Botryosphaeria ribis*.

A total of nine journals concentrate 60% of the total scientific articles published on diseases in the culture of *Eucalyptus* spp., when consulted on the web of science database.

ACKNOWLEDGEMENTS

The authors would like to thank the National Council for Scientific and Technological Development (CNPq), for a scholarship.

COMPETING INTERESTS

Authors have declared that no competing interests exist.

REFERENCES

- Bellé C, Groth MZ, Kaspary TE, Khun PR, Kulczynski SM. Reproduction of *Pratylenchus* Spp. in Eucalyptus Species (*Eucalyptus* Spp.). Nematropica. 2018; 48(1):45-49.
- Felippe D, Navroski MC, Aguiar NS, Pereira MO, Moraes C, Amaral M. Growth, survival and gas exchange of Eucalyptus dunnii Maiden seedlings submitted to irrigation and hydrogel application. Revista Forestal Mesoamericana Kurú. 2019; 17(40):11-20,2020.
- Silva SP, Akasaki JL, Sanches AO. Reuse of eucalyptus wood residue (RME) for the production of sustainable energy. Scientific Journal. 2020;13(28):82-98.
- Rezende EH, Duin IM, Coelho TAV, Soares ID, Higa AR, Santos AF, Silva LD, Auer CG. Resistance evaluation of Eucalyptus grandis progenies for leaf spot of Cylindrocladium and Kirramyces. Summa Phytopathol. 2019;45(3):295-301.
- Santos SA, Vidigal PMP, Thrimawithana A, Betancourth BMI, Guimarães IMS, Templeton MD, Alfenas AC. Comparative genomic and transcriptomic analyzes reveal different pathogenicity-related genes among three eucalyptus fungal pathogens. Journal Pre-proofs. 2020;137(1):1-42.
- Gomes EMC, Firmino AV, Pena RCM, Almeida SSMS. *In vitro* inhibitory effect of Cinnamomum Zeylanicum Blume extracts on the control of Cylindrocladium Candelabrum. Forest Science. 2018; 28(4):1559-1567.
- Auer CG, Santos MAF. Doençasemeucaliptosdestinados à produção de energianaregiãoSul do Brasil. Pesquisa Florestal Brasileira. 2011; 31(68):373-379.
- 8. Colturato AB, Furtado EL. Control of Botryosphaeriaribis that causes pointer

drought in Corymbiacitriodora, with plant extracts and fungicides. Summa Phytopathology. 2011;37(3):137-141.

- Bovolini MP, Lazarotto M, Gonzatto MP, SÁ LC, Borges Junior N. Preventive and Curative Control of Oidium Eucalypti in Eucalyptus Benthamii Clonal Seedlings. Revista Árvore. 2018;42(5):1-9.
- 10. Sousa WS, Santos WS, Melo OF, Menezes JOS. Scientometric analysis of the main diseases of pineapple. Revista de Biotecnologia & Ciência. 2019;8(1):47-54.
- Rodrigues RS, Oliveira AB. Scientific Journals in Latin America: Open access titles indexed in ISI and Scopus. Perspectives in Information Science. 2012; 17(4):77-99.
- 12. Bianchi LRO, Santana DSM, Miranda Neto MH. Science analysis of articles published on scielo on the theme of chronobiology and seasonal depression. MUDI Archives. 2015;19(2):18-22.
- Batista SGM, Garcia PABB, Santos LM, Paula A. Análise Cienciométrica de Produções Científicas Sobre Serapilheira no Brasil. Revista SODEBRAS. 2016; 11(128):102-105.
- Muniz PHPC, Peixoto GHS, Marques MG, Teixeira MPM, Rodrigues F, Carvalho DDC. Scientometric analysis of the main diseases of peas. Journal of Biotechnology & Science. 2018;7(1):1-6.
- 15. Ferreira EM, Harrington TC, Thorpeb DJ, Alfenas AC. Genetic diversity and interfertility among highly differentiated populations of *Ceratocystis fimbriata* in Brazil. Plant Pathology. 2010;59(1):721– 735.
- Alfenas AC, Zauza EAV, Mafia RG, Assis TF. Clonagem e doenças do eucalipto, 2nd Ed. Editora UFV, Universidade Federal de Viçosa, Viçosa, Brasilia; 2009.
- 17. Pérez CA, Wingfield MJ, Slippers B, Altier NA, Blanchette RA. Neofusicoccumeu calyptorum, a Eucalyptus pathogen, on native Myrtaceae in Uruguay. Plant Pathology. 2009;58(1):964–970.
- Pillaya K, Slippersa B, Wingfielda MJ, Gryzenhoutb M. Diversity and distribution of coinfecting Botryosphaeriaceae from Eucalyptus grandis and Syzygium cordatumin South Africa. South African Journal of Botany. 2013;84(1):38-43.
- 19. Chen SF, Pavlic D, Roux J, Slippers B, Xie YJ, Wingfield MJ, Zhou XD.

Santos et al.; AJARR, 9(3): 40-45, 2020; Article no.AJARR.56201

Characterization of Botryosphaeriaceae from plantation Grown Eucalyptus species in South China. Plant Pathology. 2011; 60(1):739–751. Silva MDD, Alfenas AC, Maffia LA, Zauza EAV. Etiology of eucalyptus powdery mildew. Brazilian phytopathology. 2001; 26(2):201-205.

© 2020 Santos et al.; This is an Open Access article distributed under the terms of the Creative Commons Attribution License (http://creativecommons.org/licenses/by/4.0), which permits unrestricted use, distribution, and reproduction in any medium, provided the original work is properly cited.

Peer-review history: The peer review history for this paper can be accessed here: http://www.sdiarticle4.com/review-history/56201