

Journal of Scientific Research and Reports

Volume 30, Issue 9, Page 32-40, 2024; Article no.JSRR.121596 ISSN: 2320-0227

# Genetic Validation of Promising Warangal Rice Cultures for Gall Midge Resistance Using Functional Markers

Ch. Jahnavi <sup>a</sup>, R. Shravan Kumar <sup>b++</sup>, Y. Hari <sup>c#</sup>, Ch. Anusha <sup>d†\*</sup> and K. Anusha <sup>e</sup>

<sup>a</sup> Department of Entomology, PJTSAU, Rajendranagar, India.
<sup>b</sup> Department of Entomology, RARS, Warangal, India.
<sup>c</sup> Agriculture Biotechnology, RARS, Warangal, India.
<sup>d</sup> Department of Entomology, Agricultural College, Warangal, India.
<sup>e</sup> Department of Genetics and Plant Breeding, PJTSAU, RARS, Jagtial, Polasa, India.

## Authors' contributions

This work was carried out in collaboration among all authors. All authors read and approved the final manuscript.

### Article Information

DOI: https://doi.org/10.9734/jsrr/2024/v30i92327

#### **Open Peer Review History:**

This journal follows the Advanced Open Peer Review policy. Identity of the Reviewers, Editor(s) and additional Reviewers, peer review comments, different versions of the manuscript, comments of the editors, etc are available here: https://www.sdiarticle5.com/review-history/121596

> Received: 14/06/2024 Accepted: 17/08/2024 Published: 23/08/2024

**Original Research Article** 

## ABSTRACT

The experiment was conducted during *Rabi* 2023-24 at Regional Agricultural Research Station, Warangal. The Asian gall midge *Orseolia oryzae* is one of the major pests of rice which is causing significant economic loss to the crop. Thirty nine rice cultures along with resistant checks (Aganni and RMSGM3) and susceptible check (TN-1) were screened for the presence of three gall midge

*Cite as:* Jahnavi, Ch., R. Shravan Kumar, Y. Hari, Ch. Anusha, and K. Anusha. 2024. "Genetic Validation of Promising Warangal Rice Cultures for Gall Midge Resistance Using Functional Markers". Journal of Scientific Research and Reports 30 (9):32-40. https://doi.org/10.9734/jsrr/2024/v30i92327.

<sup>++</sup> Scientist, (Entomology);

<sup>#</sup> Scientist;

<sup>&</sup>lt;sup>†</sup> Assistant Professor;

<sup>\*</sup>Corresponding author: E-mail: iitsyhari@yahoo.co.in;

resistance genes namely, *gm3*, *Gm4* and *Gm8* by using functional markers like gm3del3, LRR-del and PRP, respectively. Out of 37 rice cultures, seven rice cultures namely, WGL-1940, WGL-1942, WGL-1956, WGL-1963, WGL-1145, BM-71 and WGL-2039 were observed to be triple positives by possessing all the three gall midge resistant genes (i.e. *gm3*, *Gm4* and *Gm8*), While three rice cultures namely, WGL-1778, WGL-1964 and WGL-1800 were observed to posses *gm3* and *Gm8* gall midge resistance genes and 9 rice cultures namely, WGL-2000, WGL-2000, WGL-1941, WGL-1960, WGL-2038, WGL-1127, INRC-3021 and WGL-1121 were observed to posses *Gm4* and *Gm8* genes. One rice culture *i.e.*, RP2068-18-3-5 was observed to be double positive for *gm3* and *Gm4* genes. This research successfully identified gall midge resistance genes in 73% of the rice cultures tested using functional markers. These results will aid in the creation of new rice varieties resistant to gall midge, enhancing crop yields and food security in impacted areas. Some of the promising rice cultures may be utilized as donors in breeding programs for development of pyramided lines with durable gall midge resistance.

Keywords: Rice; gall midge; resistance; molecular markers.

## **1. INTRODUCTION**

Rice (Oryza sativa L.) is a stable food for more than half of the world population, especially in Approximately 52% of alobal Asia. rice production is annually lost due to the damage caused by biotic stress factors, of which 25% is attributed to the attack by insect pests [1]. Among the various insects pests of rice that cause economic losses in south Asia, the rice gall midge ranks third after stem borers and plant hoppers [2]. The Asian rice gall midge, Orseola oryzae (Wood-Mason) (Diptera: cecidomyiidae) is widely spread in Asia, causing significant yield losses In India. gall midge damage causes an average annual yield loss of about 0.8% of the total production accounting to US \$ 80 million [3]. The larva of gall midge feeds on the apical meristem causing the formation of tubular gall called as silver shoot. Galls occurs generally during the tillering stage. Early gall midge infestation results in profuse tillering and stunting but these tillers do not bear panicles resulting in yield losses [4]. The best way to manage the pest is the cultivation of resistant varieties. Till date there are seven gall midge biotypes (GMB1, GMB2, GMB3, GMB4, GMB5, GMB6 and GMB4M) were reported [5] and 12 gall midge resistance genes (designated as Gm1 to gm12) have been identified from different sources [6,7], among them 10 genes, namely Gm1, Gm2, gm3, Gm4, Gm5, Gm6, Gm7, Gm8, Gm11 and gm12 were tagged and mapped successfully [7]. The marker gm3del3 designed for the candidate gene NB-ARC for gm3 gene which is located on the chromosome 4 completely co segregated with the trait in the mapping population of  $300F_{10}$ RILs [8]. It was identified that a LRR gene as a candidate gene for Gm4 based on physical location, structural diversity, co segregation and

functional validation also revealed LRR-del as a functional marker which can be used for detecting Gm4 as this marker produces amplified fragments at 600 bp in TN-1 (susceptible check) and 350 bp in Abhaya (resistance check) [9]. Further in-silico analysis were made by Yasala et al. [10] revealing functional gene loci and later attempts narrowed down the search with a candidate gene coding for proline rich protein in the genomic region of Gm8, and was further validated and the marker PRP was used for identification of several genotypes with Gm8 gene [11]. These three gene based markers have shown a high degree of confidence in detecting the presence of genes in mapping populations [12]. With the availability of gene linked markers it is possible to identify the gall midge resistance genes precisely. So the present study was aimed for Genetic Validation of gall midge resistance genes in the rice cultures.

## 2. MATERIALS AND METHODS

Genetic Validation of phenotypically promising gall midge resistant rice cultures (Table 1) for presence of the 3 gall midge resistant genes (viz, *gm3*, *Gm4* and *Gm8*) by using functional markers like Gm3del3, LRR-del and PRP, respectively (Table 1), was carried out at Biotechnology Laboratory, RARS, Warangal during *Rabi*, 2023-24.

DNA was isolated from the promising rice cultures, resistant check (RMSGM3 & Agani) and susceptible check (TN-1) (Table 2) by following the protocol of Zheng et al. [13]. The PCR mixture contained 50 ng template DNA, 5 pmoles of each primer, 0.05 mM dNTPs, 1x PCR buffer (10 mM Tris, pH 8.4, 50 mM KCl, 1.8 mM MgCl<sub>2</sub> and 0.01 mg/ml gelatin) and 1 unit of Taq DNA

polymerase (Fermentas, Lithuania) in a reaction volume of 10µl. Template DNA was initially denatured at 94 °C for 5 min followed by 35 cycles of PCR amplification with the following parameters: a 30-s denaturation at 94°C, a 30-s annealing at 55°C and 1 min of primer extension at 72°C and repeated for 35 cycles. A final extension was done at 72°C for 7 min. The amplified products of Gm3del3 [8] LRR-del [9] and PRP [11] were electrophoretically resolved on a 1.2 % Seakem LE ® agarose gel (Lonza, USA), containing 0.5 mg/ml of ethidium bromide in 0.5x TBE buffer and visualized under UV.

# 3. RESULTS AND DISCUSSION

Genetic Validation of gall midge resistance was carried out for 39 rice cultures along with resistant (RMSGM3 & Agani) and susceptible (TN-1) checks by using functional markers or gene linked markers to know the presence or absence of gall midge resistance genes. Control of rice gall midge, development of resistant rice varieties using marker assisted selection can be sustainable and cost-effective approach [12].

# 3.1 Genetic Validation for presence of gm3 gene by using Gm3del3 functional marker

Out of 37 rice cultures (Table 2), 12 rice cultures *viz.* WGL-1145, WGL-1800, WGL-1964, WGL-1778, WGL-1940, WGL-1942, WGL-1947, WGL-1956, WGL-1963, WGL-2039, BM-71 and RP 2068-18-3-5 were observed to be positives for *gm3* when screened with Gm3del3 functional marker (Table 1) and (Fig. 1).

The gm3del3 marker was designed based on sequence polymorphism of NB- ARC genes [8]. It exhibits an allele size of 250 bp for the resistant parent and 550 bp for the susceptible parent [12].

Earlier, Sama et al. [8] used gm3del3 as a functional marker for introgression of *gm3* gene

into the genetic background of the elite bacterial blight resistant cultivar Improved Samba Masuri. Venkanna et al. [14] employed the gm3del3 marker to screen pyramided lines to determine the presence of the *gm3* gene. Hari et al. [15] used gm3del3 marker to screen the rice varieties.

## 3.2 Genetic Validation for Presence of *Gm4* Gene by Using LRR-del Functional Marker

Out of 37 rice cultures (Table 2), 20 rice cultures *viz.* WGL-1121, WGL-1127, WGL-1145, WGL-1781, WGL-1782, WGL-2039, WGL-1940, WGL-1941, WGL-1942, WGL-1949, WGL-1956, WGL-1957, WGL-1960, WGL-1963, WGL-2000, WGL-2038, MIL-12, BM-71, RP 2068-18-3-5 and INRC-3021 were observed to be positive for *Gm4* gene when screened with LRR-del functional marker (Table 1) and (Fig. 2).

The functional marker LRR-del was developed for the identification of *Gm4* gene. The allele size of LRR-del functional marker is 350 bp in resistant parent and 600 bp in susceptible parent (Divya et al. 2015).

Similarly Abhiash Kumar et al. [16] used the marker to screen inter-crossing F4 cultures that carried the *Gm4* gene.

## 3.3 Genetic Validation for Presence of *Gm8* Gene by Using PRP Functional Marker

Out of 37 rice cultures (Table 2), 22 rice cultures WGL-1121, WGL-1127, WGL-1145, WGL-1778, WGL-1781, WGL-1800, WGL-1941, WGL-1964, WGL-1940, WGL-1949, WGL-1942, WGL-1965, WGL-1960, WGL-2038, WGL-2039, WGL-2000, WGL-2003, WGL-2038, WGL-2039, WGL-2040, BM-71 and INRC3021 were observed to be positive for *Gm8* gene when screened with PRP functional marker (Table 1) and (Fig. 3).

### Table 1. Details of molecular markers used in the study

S.No.	Name of the Gene	Name of the Marker	Sequence of Marker	Resistant allele (bp)	Suscepti ble allele (bp)	Reference
1	gm3	gm3del3	F-5'CTGCCAGAGATGGGCCTTCCA3' R-5'CGTACAAATTCCTGTACCACTC3	250	550	Sama et al. [8]
2	Gm4	LRR-del	F-5'GTGGATCGAGAGAAGACAAG3' R-5'CTTGAGGACGATATTCAAGC3'	350	600	Divya et al. [9]
3	Gm8	PRP	F-5'TCATGTTGTGCAGATCAACC3' R-5'AGCCATATGAAAACCACCAA3'	300	350	Divya et al. [11]

S.No.	Name of the rice culture	Genotyping results			Remarks		
		gm3	Gm4 Gm8		_		
1	WGL-1778	aa	rr	RR	Double positives for gm3 and Gm8 genes		
2	WGL-1781	AA	RR	RR	Double positives for Gm4 and Gm8 genes		
3	WGL-1782	AA	RR	rr	Positive for Gm4 gene		
4	WGL-1800	aa	rr	RR	Double positives for gm3 and Gm8 genes		
5	WGL-1989	AA	rr	rr	Negatives for three gall midge resistance genes		
6	WGL-1990	AA	rr	rr	Negatives for three gall midge resistance genes		
7	WGL-2000	AA	RR	RR	Double positives for Gm4 and Gm8 genes		
8	WGL-2001	AA	rr	rr	Negatives for three gall midge resistance genes		
9	WGL-2003	AA	rr	RR	positives for Gm8 gene		
10	WGL-2004	AA	rr	rr	Negatives for three gall midge resistance genes		
11	WGL-1940	aa	RR	RR	Triple positives for gm3,Gm4 and Gm8 genes		
12	WGL-1941	AA	RR	RR	Double positives for Gm4 and Gm8 genes		
13	WGL-1942	aa	RR	RR	Triple positives for gm3,Gm4 and Gm8 genes		
14	WGL-1943	AA	rr	rr	Negatives for three gall midge resistance genes		
15	WGL-1944	AA	rr	rr	Negatives for three gall midge resistance genes		
16	WGL-1947	aa	rr	rr	Positive for gm3 gene		
17	WGL-1949	AA	RR	RR	Double positives for Gm4 and Gm8 genes		
18	WGL-1956	aa	RR	RR	Triple positives for gm3, Gm4 and Gm8 genes		
19	WGL-1957	AA	RR	rr	Positive for <i>Gm4</i> gene		
20	WGL-1959	AA	rr	rr	Negative for three gall midge resistance genes		
21	WGL-1960	AA	RR	RR	Double positives for Gm4 and Gm8 genes		
22	WGL-1962	AA	rr	RR	Positive for Gm8 gene		
23	WGL-1963	aa	RR	RR	Triple positives for gm3,Gm4 and Gm8 genes		
24	WGL-1964	aa	rr	RR	Double Positive for gm3 & Gm8 genes		
25	WGL-1969	AA	rr	rr	Negatives for three gall midge resistance genes		
26	WGL-2038	AA	RR	RR	Double positives for Gm4 and Gm8 genes		
27	WGL-2041	AA	rr	rr	Negatives for three gall midge resistance genes		
28	WGL-1865	AA	rr	rr	Negatives for three gall midge resistance genes		
29	WGL-1127	AA	RR	RR	Double positives for Gm4 and Gm8 genes		
30	WGL-1145	aa	RR	RR	Triple positives for gm3, Gm4 and Gm8 genes		
31	INRC 3021	AA	RR	RR	Double positives for Gm4 and Gm8 genes		
32	WGL 1121	AA	RR	RR	Double positives for Gm4 and Gm8 genes		
33	BM 71	aa	RR	RR	Triple positives for gm3, Gm4 and Gm8 genes		
34	MIL 12	AA	RR	rr	Positive for Gm4 gene		
35	WGL-2039	aa	RR	RR	Triple positives for gm3,Gm4 and Gm8 genes		

# Table 2. Genetic Validation of rice cultures for the presences of gm3, Gm4 and Gm8 gall midge resistance genes

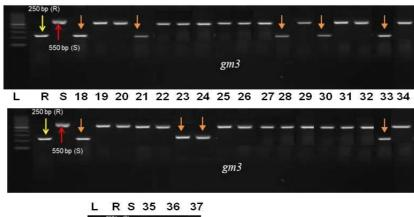
#### Jahnavi et al.; J. Sci. Res. Rep., vol. 30, no. 9, pp. 32-40, 2024; Article no.JSRR.121596

S.No.	Name of the rice culture	Genotyping results		sults	Remarks
		gm3	Gm4	Gm8	_
36	WGL-2040	ĀA	rr	RR	Positive for Gm8 gene
37	RP 2068-18-3-5	aa	RR	rr	Double positives for gm3 and Gm4 genes
R	Aganni (Resistant Check for Gm8 gene)	AA	RR	RR	Double positives for Gm4 and Gm8 genes
R	RMSGM3 (Resistant Check for gm3 & Gm4 genes)	aa	RR	rr	Double positives for gm3 & Gm4 genes
S	TN-1 (Susceptible Check for all three genes)	AA	rr	rr	Negatives for three gall midge resistance genes

Note: RR- presence of Gm4 & Gm8 genes in homozygous dominant condition, rr- absence of Gm4 & Gm8 genes in

homozygous recessive condition, while aa - presence of gm3 gene in homozygous recessive condition & AA- absence

of gm3 gene in homozygous condition (because gm3 gene is recessive gene and designated with alleles aa or AA)



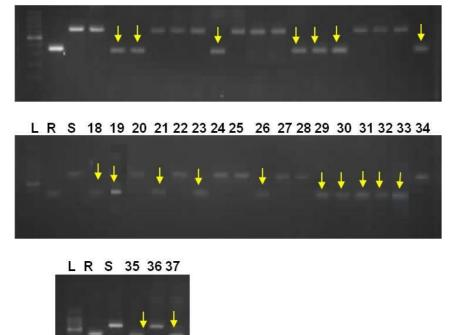
#### L R S 1 2 3 4 5 6 7 8 9 10 11 12 13 14 15 16 17

The lane numbers (1-37) shown on the top of gel indicates, list of rice cultures used for molecular analysis (Table-1). L= DNA Ladder (100bp); R=Resistant Check (RMSGM3); S= Susceptible Check (TN1) and arrow mark indicates positive for gm3 gene

gm3

#### Fig. 1. Molecular confirmation of the rice cultures for the presence of gm3 gall midge resistance gene by using gm3del3 functional marker

Jahnavi et al.; J. Sci. Res. Rep., vol. 30, no. 9, pp. 32-40, 2024; Article no.JSRR.121596

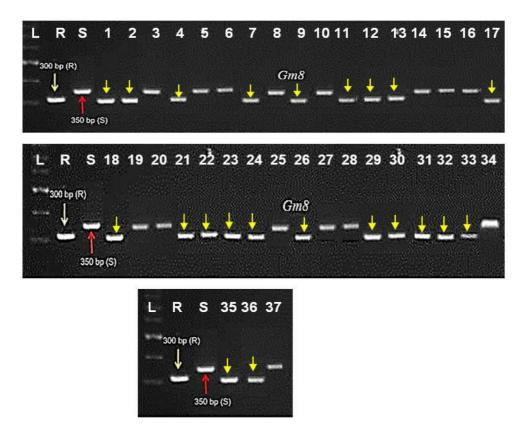


#### LRS1 234 5 6 7 8 9 10 11 12 13 14 15 16 17

The lane numbers (1-37) shown on the top of gel indicates, list of rice cultures used for molecular analysis (Table 1). L= DNA Ladder (100bp); R=Resistant Check (RMSGM3); S= Susceptible Check (TN1) and arrow mark indicates positive for Gm4 gene

Fig. 2. Molecular confirmation of the rice cultures for the presence of Gm4 gall midge resistant gene by using LRR-del functional marker

Jahnavi et al.; J. Sci. Res. Rep., vol. 30, no. 9, pp. 32-40, 2024; Article no.JSRR.121596



The lane numbers (1-37) shown on the top of gel indicates, list of rice cultures used for molecular analysis (Table 1). L= DNA Ladder (100bp); R=Resistant Check (Aganni); S= Susceptible Check (TN1) and arrow mark indicates positive for Gm8 gene

Fig. 3. Molecular confirmation of the rice cultures for the presence of Gm8 gene by using PRP functional marker

The PRP functional marker encoding a Proline Rich Protein was being developed to identify the presence of *Gm8* gene [9]. The allele size of the PRP marker is 300 bp in the resistant parent and 350 bp in the susceptible parent [9].

Similar to this study earlier Dutta et al. [12] used this marker to detect the presence of Gm8 gene with high degree of success. Hari et al. [15] screened the rice varieties for the presence of Gm8 using the PRP marker.

# 4. CONCLUSION

Molecular conformation for gall midge resistance was carried out for 37 rice cultures along with resistant checks (Aganni and RMSGM3) and susceptible check (TN-1) using functional markers to identify the presence or absence of gall midge resistance genes. Out of 37 rice cultures, seven rice cultures namely, WGL-1940, WGL-1942, WGL-1956, WGL-1963, WGL-1145, BM-71 and WGL-2039 were observed to be triple positives by possessing all the three gall midge resistant genes (i,e. gm3, Gm4 and Gm8), While three rice cultures namely, WGL-1778, WGL-1964 and WGL-1800 were observed to posses gm3 and Gm8 gall midge resistance genes and 9 rice cultures namely, WGL-1781, WGL-2000, WGL-1941, WGL-1960, WGL-2038, WGL-1127, INRC-3021 and WGL-1121 were observed to posses Gm4 and Gm8 genes. One rice culture *i.e.*, RP2068-18-3-5 was observed to be double positive for *qm3* and *Gm4* genes. This research successfully identified gall midge resistance genes in 73% of the rice cultures tested using functional markers. These results will aid in the creation of new rice varieties resistant to gall midge, enhancing crop yields and food security in impacted areas. Some of the promising rice cultures may be utilized as donors in breeding programs for development of pyramided lines with durable gall midge resistance.

# **DISCLAIMER (ARTIFICIAL INTELLIGENCE)**

Author(s) hereby declare that NO generative AI technologies such as Large Language Models (ChatGPT, COPILOT, etc) and text-to-image generators have been used during writing or editing of manuscripts.

# ACKNOWLEDGEMENTS

Funding support received from the Professor Jayashankar Telangana State Agricultural University (PJTSAU) is gratefully acknowledged.

# **COMPETING INTERESTS**

Authors have declared that no competing interests exist.

# REFERENCES

- Yarasi B, Sadumpati V, Immanni CP, Vudem DR, Khareedu VR. Transgenic rice expressing *Allium sativum* leaf agglutinin (ASAL) exhibits high level resistance against major sap sucking pests. Plant biology. 2008;8:102-115.
- Bentur JS, Rawat N, Divya D, Sinha DK, Agarrwal R, Atray I, Nair S. 2016. Rice gall midge interaction: Battle of survival Journal of Insect. Physiology. 2016;84:40-49.
- Krishnaiah K. Rice gall midge Orseolia oryzae-an overview. In new approaches to gall midge resistance in rice, Bennett, J, Bentur, J.S, Pasalu, I.C and Krishnaiah, K. (eds.). Proc, the International workshop, 22-24 November 1998, Hyderabad, India. Los Banos, Philippines. 2004;195.
- Bentur JS, Srinivasan TE, Kalode MB. Occurrence of a virulent rice gall midge (GM) Orseolia oryzae Wood-Mason biotype in Andhra Pradesh, India International Rice Research Newsletter. 1987;12:33-34
- 5. Vijaya Lakshmi P, Amudhan S, Himabindu K, Cheralu C, Bentur JS. A new biotype of the rice gall midge *Orseolia oryzae* (Diptera: Cecidomyiidae) characterized from the Warangal population in Andhra Pradesh, India. International Journal of Tropical Insect Science. 2006;26(3):207-211.
- Himabindu K, Suneetha K, Sama VSAK, Bentur JS. A new rice gall midge resistance gene in the breeding line CR57-MR1523, mapping with flanking marker and development of NILs, Euphytica. 2010;174:179-187
- Leelagud P, Kongsila S, Vejchasarsam P, Darwell K, Thansenee Y, Suthangjai.et al. Genetic diversity of Asian rice gall midge based on mtCOI gene sequence and identification of a novel resistance locus *Gm12* in rice cultivar MN 62M. Molecular Biology Reports. 2020;47(6):4273-4283.
- 8. Sama VSAK, Nidhi Rawath, Sundaram RM, Himabindu K, Bhaskar SN, Viraktamath BC. Bentur JS. A putative candidate for the recessive gall midge gene *gm3* in Rice identified and validated.

Theoretical and applied genetics. 2014;127:113-124.

- 9. Divya D, Himabindu K, Nair S, Bentur JS. Cloning of a gene encoding LRR protein and its validation as candidate gall midge resistance gene, *Gm4* in rice. Euphytica. 2014;203(1):185-195
- Yasala AK, Rawat N, Sama VSAK. Himabindu K, Sundaram, RM, Bentur JS. *In silico* analysis for gene content in rice genomic regions mapped for the gall midge resistance genes. Plant Omics Journal. 2012;5:405-413.
- 11. Divya D, Bentur JS, Nair S. Identification of putative candidate gene (s) for gall midge resistance Gm8 gene in Aganni Rice. In: National Symposium Abstracts: on Crop Innovative Approaches to Improvement and Adaptation: Meeting Challenges of Climate Change, 22-24 February. UAS, Bangalore. 2013:75.
- Dutta SS, Divya D, Durga Rani Ch, Dayakar Reddy T, Visalakshmi V, Cheralu C, et al.. Characterization of gall midge resistant rice genotypes using resistance gene specific markers. Journal of

Experimental Biology and Agricultural Sciences. 2014;2(4):440-446.

- Zheng K, Subudhi PK, Domingo J, Maopanty G, Huang N. Rapid DNA isolation for marker assisted selection in rice breeding. Rice Genetics Newsletter. 1995;12:255-258.
- 14. Venkanna V, Hari Y, Rukminidevi K, Satish CB, Raju J, Malathi S Raghu RRP. Markers Assisted selection for pyramiding of gall midge resistance genes in Kavya, a popular rice variety. International Journal of Current Microbiology and Applied Sciences. 2018;7(4)2319-7706.
- 15. Hari Y, Malathi S, Shravan Kumar R, Lavanya B, Pranitha B, Venkanna, V, et al. Phenotypic and Genotypic screening of Warangal rice varieties against Gall Midge (*Orseolia oryzae*). Environment and Ecology. 2022;40(3A):1288-1294.
- Abilash Kumar V, Balachiranjeevi CH, Bhaskar Naik S, Rekha G, Rambabu R, Harika G, et al. Marker-assisted pyramiding of bacterial blight and gall midge resistance genes into-1005, the resorter line of popular rice hybrid DRRH-3. Molecular Breeding. 2017;37(7): 1-14.

**Disclaimer/Publisher's Note:** The statements, opinions and data contained in all publications are solely those of the individual author(s) and contributor(s) and not of the publisher and/or the editor(s). This publisher and/or the editor(s) disclaim responsibility for any injury to people or property resulting from any ideas, methods, instructions or products referred to in the content.

© Copyright (2024): Author(s). The licensee is the journal publisher. This is an Open Access article distributed under the terms of the Creative Commons Attribution License (http://creativecommons.org/licenses/by/4.0), which permits unrestricted use, distribution, and reproduction in any medium, provided the original work is properly cited.

Peer-review history: The peer review history for this paper can be accessed here: https://www.sdiarticle5.com/review-history/121596